



Sample Form

There are two options of form. You can choose one of them to use. Print the form and fill with your bird information to send with the samples.



Option 1: Info + Sample



Option 2: Sample + Info







Payments are to be done to IQ Genetics LLC

Order

SINGLE SUBMISSION FORM

Customer information

Name / Surname	
Address	
Town - Postal Code - State - Country	
Phone / Cell.	Email

Sample information	Sample ID
Bird ID or Swab ID	
Species (Scientific Name)	
Species (Custom Name)	
Type of sample *	
Comments	

FOLD HERE - FOLD H


Samples: Feathers or Blood

Remove 4-6 feathers from the cloacal area. DO NOT TOUCH THE QUILL of the feathers! Attach the feather with tape without touching the quill or alternately place the feathers in a small plastic bag and staple the bag to this form.

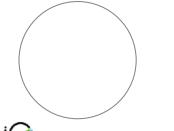


FOLD HERE





Pour 2-3 drops of blood. Let dry before folding the form. Please be cautious when collecting your sample: Always clean the nail clippers between each sample collection. Do not touch the circle on the submission form or card.





IQ Genetics - IQ Bird Testing Davmor Center

4300 SW 73RD Ave Suite 107 - Miami, FL, 33155 (USA) Phone: +1 (786) 418-1245 Please collect samples from the different areas where you

different areas where you have the birds. You need one swab per area. Run the swab thoroughly throughout the area you need to test.

Environmental Test

Sample Form

Collecting for testing:

Once you have collected the sample from each area, please drop each swab separately in a test tube or ziplock bag. Make sure you label each test tube or ziplock bag well with the name of the area of collection and mail to us.

Do not forget to indicate in each tube or ziplock bag the area per swab collection.



For eggshell, let it dry and send it in a sealed plastic bag or envelop, stapled to the registration form.

All samples: Please place the samples in individual zip lock bags to avoid cross contamination.

You can then mail them all together in one envelope.





Environmental Test

Sample Form


Collecting for testing:

Payments are to be done to IQ Genetics LLC

Samples: Feathers or Blood

Remove 4-6 feathers from the cloacal area. DO NOT TOUCH THE QUILL of the feathers! Attach the feather with tape without touching the quill or alternately place the feathers in a small plastic bag and staple the bag to this form.







Pour 2-3 drops of blood. Let dry before folding the form. Please be cautious when collecting your sample: Always clean the nail clippers between each sample collection. Do not touch the circle on the submission form or card.



📢 BIRD TESTING


info@iqbirdtesting.com - www.iqbirdtesting.com

IQ Genetics - IQ Bird Testing Davmor Center 4300 SW 73RD Ave Suite 107 - Miami, FL, 33155 (USA) Phone: +1 (786) 418-1245 FOLD HERE - FOLD H FOLD HERE

Please collect samples from the different areas where you have the birds. You need one swab per area. Run the swab thoroughly throughout the area you need to test.

Once you have collected the sample from each area, please drop each swab separately in a test tube or ziplock bag. Make sure you label each test tube or ziplock bag well with the name of the area of collection and mail to us.

Do not forget to indicate in each tube or ziplock bag the area per swab collection.



For eggshell, let it dry and send it in a sealed plastic bag or envelop, stapled to the registration form.

All samples: Please place the samples in individual zip lock bags to avoid cross contamination.

You can then mail them all together in one envelope.

Order

SINGLE SUBMISSION FORM

Customer information

FOLD HERE

Name / Surname	
Address	
Town - Postal Code - State - Country	
Phone / Cell.	Email

Sc

Sample information	Sample ID
Bird ID or Swab ID	
Species (Scientific Name)	
Species (Custom Name)	
Type of sample *	
Comments	